

The real estate market is experiencing unprecedented levels of activity and incredibly high demand. With so much information and noise regarding the housing market, it's easy to get overwhelmed. To help give clarity, we present to vou Brian Buffini's Real Estate Report. This biannual publication is full of wellresearched statistics and facts to provide you with useful insights about the real estate market. Use this guide to gain the knowledge and peace of mind you need in an ever-changing market.

It's a Good Life! Brian Baffini



Table of Contents

State of the Market	3
Mortgage Stats	4
Today's Buyer Profile	5
Today's Seller Profile	6
Regional Trends Northeast 7 South 8 Midwest 9 West 1	10
The State of the Agent	11
Why I Work by Referral	12

State of the Market

The 2021 market experienced frenzied activity due to low inventory and high demand. The specific details of any market varieddepending on location, but these national trends are worth noting.

Median
Home Price
\$305,000



Single-Family Housing Starts 1,039,000 New Residential Construction +0.4%



Housing Starts in Late 2021 **1,520,000**



Mortgage Stats

While rates have shown a slight increase, they still remain at ultra-low levels, making it an excellent time for new buyers to obtain homeownership.

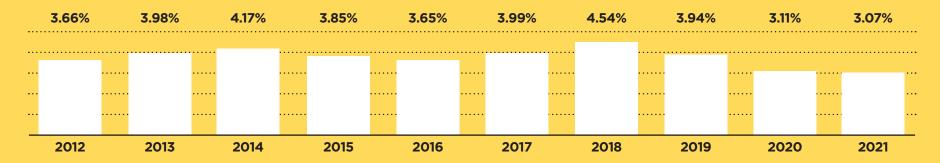


87% of recent buyers financed their home purchase.

13% was the typical down payment.

33% increase in refinance activity compared to the first half of 2020.

Average Interest Rate on a 30-Year Fixed Mortgage



Today's Buyer Profile

Despite a shortage in inventory, homebuying activity remains strong. Here are some key buyer statistics and an overview of the values and behaviors of buyers in today's market.

41% of buyers searched online for homes before looking in person.



34% of all buyers were firsttime buyers, an increase from 2020.



94% of buyers were satisfied with the home-buying process.



Top Buyer Compromises

- 27% of buyers made a compromise on the price of the home.
- 21% of buyers made a compromise on the condition of the home.


Median Down Payment Among Buyers

- All Buyers = **13%**
- First-Time Buyers = 7%
- Repeat Buyers = 17%

Today's Seller Profile

It's been a seller's market! Whether you're thinking of upgrading, downsizing or moving to a new area, these latest insights will help you make the most informed decision possible.

The average equity a seller had in their home is \$85,000



Homes sold for a median of

100%

of the final listing price.
Listings received an average of four
offers before closing.

The Majority of Sellers are Trading Up

- 46% purchased a larger home
- 61% purchased a newer home
- 48% purchased a more expensive home

Top Reasons for Selling

- A desire to live closer to friends and family
- Home was too small
- Current neighborhood became less desirable



Regional Trends: Northeast

New home construction increased in the Northeast, indicating more inventory is headed to market. Homes continue to sell quickly and close to full price, with a slight increase in first-time buyers.




Median
Home Price
\$300,000

Median
Buyer Income
\$108,300

Single-and
Multi-Family Housing Starts
+28.9%

Regional Trends: South

Real estate markets continue to grow quickly in the South. This contributed to swift home sales and a slight increase in home prices.




Median
Home Price
\$281,000

Median
Buyer Income
\$95,500

Single-and
Multi-Family Housing Starts
+18.6%

Regional Trends: Midwest

The Midwest continues to be the most affordable region. New construction is also on the rise, adding even more supply to these markets.




Median Home Price \$246,900

Median
Buyer Income
\$93,200

Single-and
Multi-Family Housing Starts
+12.1%

Regional Trends: West

Buyers in the West had the highest average income and the highest home prices. An increase in housing starts may help prices decrease slightly this year.



Median
Home Price
\$450,000

Median
Buyer Income
\$112,500

Single-and
Multi-Family Housing Starts
+22.6%

The State of the Agent


The use of technology continues to increase in popularity, but there is still an emphasis on real-life interactions.

Ultimately, skilled, supportive agents are the key to homebuyers and sellers achieving their real estate goals.

87%

of buyers used a real estate agent to purchase their home.







Buyers Want Their Agent To:

52% find the right home to purchase.

13% negotiate the terms of sale.

11% help with the price negotiations.

6% determine sell prices for similar homes.

The most important factor to buyers when selecting an agent is finding one that is honest and trustworthy.

Sellers Want Their Agent To:

21% price their home competitively.

20% market their home.

16% sell their home within a specific timeframe.

16% fix their home to sell it at a higher price.

The most important factor to sellers when choosing an agent is the agent's reputation.

Why I Work by Referral



My business is built on relationships, so I work to provide my clients with outstanding service and care during and long after a transaction.



I am devoted to serving your needs even after the sale is complete. If you need a referral for a contractor, helpful advice or an agent for your friend or family member, I am here to help.



80%

of all transactions were conducted through an existing relationship that leads to sale.

You are the backbone of my business.

Your referrals are the foundation of my business, so I aim to exceed your expectations every step of the way.

90%

of buyers and sellers would use their agent again or refer them to others. "There is no lead more powerful than one referred from someone you know — someone who knows you, trusts you and will put their name to you."

BRIAN BUFFINI,

Founder & Chairman of Buffini & Company